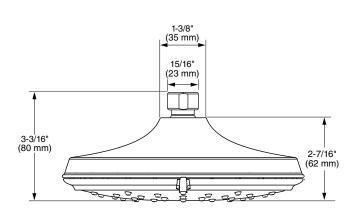
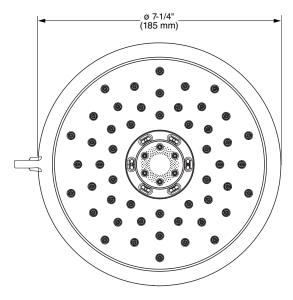


Spectra+ Fixed[™] Traditional 4-Function Showerhead

MODEL NUMBER:

□ 9135073 Spectra+ Fixed[™] Traditional 4-Function Showerhead





GENERAL DESCRIPTION:

Showerhead adjusts from Drench to Sensitive to jet to Massage. Permanent built-in compensating flow control device. 2.5 gpm/9.5 L/min. maximum flow rate.

PRODUCT FEATURES:

Pressure Compensating Flow Control Device: Provides consistent flow over a wide pressure range. Variety of Spray Functions: Allows the user to select the spray functions best suited to their needs.

SUGGESTED SPECIFICATION

Showerhead shall feature 4 spray functions with maximum 2.5 gpm/9.5 L/min flow rate. Fitting shall be American Standard Model # 9135073.

© 2018 AS America, Inc. 8/18

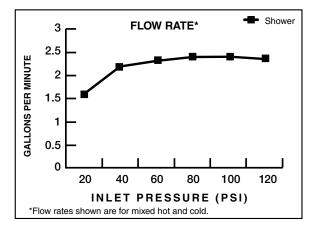


Spectra+ Fixed[™] Traditional 4-Function Showerhead

CODES AND STANDARDS

These products meet or exceed the following codes and standards:

ASME A112.18.1 CSA B125.1 EPA WaterSense



		Finish Options			
Due does		Polished Chrome	Brushed Nickel	Polished Nickel (PVD)	Legacy Bronze
Product Number	Description	002	295	013	278
9135073	Spectra+ Fixed™ Traditional 4-Function Showerhead. 2.5 gpm Max Flow.				

Showerhead Accessories					
Product Number	Description				
1660.240	Standard Shower Arm and Flange				
1660.241	Modern Shower Arm and Flange				

PART OF LIXIL

© 2018 AS America, Inc. 8/18